


# KLEUTEL ( AgTech with system





#### Benefits and advantages of the mower



## Low weight

With an ingenious machine frame concept the mowers is very strong and on the other hand very light in weight with only 2.400 kg for 8,6 m working width. Hence, you avoid trams in your fields and the mower is easily moveable with quite small tractors.



#### Efficient drive

The direct power unit with the tractor PTO leads to a very high efficiency so that the mowing is very fuel saving and cost-effective. There is no complex energy transformation need such as a generator and various electric motors. That saves you investment and weight for the mower.

The standard speed is 540 rpm. Thus, most tractors can work with the eco PTO 540E or even with the PTO 1000 with very reduced engine speed. This leads to even more fuel saving and increases the drivers comfort.



### Perfect cut

Each mowing deck is equipped with 5 small blades, each with a diameter of only 38 cm. However, the high speed of 3,600 rpm achieves a clean cut with low power requirements and noise generation. In addition, the mower can adapt well to the ground and, due to the short blades, a very even cut is achieved.

# Technical data RM

|                        | RM 5200                             | RM 8600                              |
|------------------------|-------------------------------------|--------------------------------------|
| Working width          | 5,2 m                               | 8,6 mm                               |
| Cutting height         | 20-80 mm                            |                                      |
| Transport width        | 2,55 m                              | 3 m                                  |
| Transport height       | 2,9 m                               | 4.000 mm                             |
| Power requirements     | 25 – 40 kW                          | 45 – 65 kW                           |
| Total weight           | 1.500 kg                            | 2.400 kg                             |
| Drawbar load           | 300 kg                              | 700 kg                               |
| Transport tires        | 26×12.00-12 (10 PR)                 |                                      |
| Deck tires             | 15×6.00-6 (2 PR)                    |                                      |
| Number of mowing decks | 3                                   | 5                                    |
| Number of blades       | 5 blades per deck                   |                                      |
| Power unit             | Drive shaft 1 3/8"-Z6 (540 U/min)   |                                      |
| painting               | Red - Grey                          |                                      |
| hydraulik              | 1 control connection, single acting | 2 control connections, single acting |



## **RKB 6000**




#### The innovative turf brush RKB

New designed and developed for professional turfgrass producers is the turf brush RKB. This machine doubles the power of your existing vacuum sweeper.

The RKB is mounted in the tractor front and rakes the turf-clippings from 6m together to 1,2 m in the middle of the tractor. The trailed vacuum sweeper can suck the windrow. With the RKB you double the working width of your vacuum sweeper so that you reduce the working time on the field dramatically.

Furthermore the tractor does not run over the turf-clipping, so it is much easier for the vacuum sweeper and you can run even faster with this combination.

In addition to the rake the turf brush has a harrow effect so the turf keeps stronger and and more equal.



# Technical data RKB

|                    | RKB 6000                               |
|--------------------|--|
| working width      | 6 m                                    |
| windrow width      | 1,2 m                                  |
| working height     | -40 to 100 mm                          |
| transport width    | 3 m                                    |
| transport height   | 3,8 m                                  |
| power requirements | approx. 15 kW                          |
| total weight       | approx. 500 kg                         |
| tires              | 15×6.00-6 (2 PR)                       |
| painting           | Grey                                   |
| hydraulic          | 1 control connection,<br>double acting |

#### Clasen Mäher becomes KleuTec

The well-known Clasen mower from cologne changes the name to KleuTec. The high quality and the technical system stays the same. In the future the machines are painted in red and grey instead of black and yellow. We are happy to continue or start the collaboration and we are a young and motivated team at your disposal.






## KleuTec - start up in the agricultural technology

KleuTec was founded in 2020 already with the focus on agricultural machines. Besides the turf technology we are working in the manure business with a drag hose system for slurry application. Thereby KleuTec is a company focussed on special machines in the agriculture sector. Together with our employees we develop, produce and sale the machines from norther Germany to all over Europe.







#### KleuTec GmbH

Op'm Block 17 27389 Fintel

Mobil: +49 151 529 44 829

E-Mail: kleuter@kleutec.com

Web: www.kleutec.com

www.rollrasenmaeher.com